

TOUGHNESS GUARANTEED



THE VERY BEST IN BICYCLE SECURITY DESIGNED FOR EVERY CYCLIST

Squire have been at the forefront of lock making since 1780 with a great British history carried down through an incredible eight generations.

In 1963 Squire launched the first range of cycle locks in the UK. We were ahead of our time and have continued to refine our products using modern innovative technology to create some of the toughest locks available, independently attack tested with proven theft resistance.

We stand by our reputation for long-lasting toughness by offering a personal 10-year guarantee from John Squire on our entire bike lock catalogue.

Choose from our unrivalled selection including **Stronghold**maximum security bike locks, the innovative **Straplok**[™] and **Chainlok**[™] Wearable Bike Locks, heavy-duty Padlock & Chain
Sets, D-Locks, compact Folding Locks, key and combination
Cable Locks, ultra-light weight Cafe Bike Locks and our **inigma**[™]
smart technology range.

Peace of mind At Home or On-The-Go, we've got you covered.











ACCREDITATIONS

SOLD SECURE

Sold Secure are the premier British testing and certification body for all security products. Only locks that have been satisfactorily tested are allowed to carry the Sold Secure mark of approval. Squire offer a wide selection of Sold Secure bike locks ranging from Silver to Diamond level security suitable for all budgets.



The BSI Kitemark is recognised worldwide as the ultimate mark of quality, safety and trust. Squire are the first organisation to achieve a BSI Kitemark for the internet of Things (Residential) for bike lock. Our **Inigma**™ bikelocks carry the IoT certification while our Inigma operating system carries the Kitemark for IoT Secure Digital Applications.

SECURED BY DESIGN

SBD is the official police security initiative. It is owned by the UK Police Service and focusses on crime prevention through innovative security design. SBD works with industry bodies and test houses to create high level security standards. Many of our cycle locks are SBD approved.

IN-HOUSE TESTING

Our in-house testing procedures are aligned to the highest security standards and testing guidelines set by Sold Secure and Secured By Design.







CONTENTS

- INTRODUCTION 2
- **ACCREDITATIONS** 3
 - SOLD SECURE 4
- **SQUIRE AMBASSADORS** 6
- STRONGHOLD® D16 MAX 8
 - STRONGHOLD® 10
 - CHAINLOK[™] 12
 - STRAPLOK[™] 35/850 14
- INIGMA[™] SMART LOCKS 16
 - CAFE BIKE LOCKS 18
- PADLOCK & CHAIN SETS 22
- **GROUND & WALL ANCHORS 24**
 - D-LOCKS 26
 - STRONGLOOP™ 2
 - **FOLDING LOCKS 30**
 - CHAIN LOCKS 32
 - CABLE LOCKS 34
 - SECURITY CABLE KITS 38
 - **GARAGE DEFENDERS** 40
 - GENERAL SECURITY 42

SOLD SECURE INDEPENDENT ATTACK TESTING

Sold Secure are the UK's premier independent testing and certification house, dedicated to reducing the risk of crime by the assessment of security products through manual attack.

Products which have been satisfactorily assessed will display a Sold Secure Approved quality mark giving assurance that the bicycle lock is up to the task.

Many bicycle insurance providers insist on the use of Sold Secure Approved products within their policy terms and conditions.

Squire offer a wide range of premium Sold Secure Approved bicycle locks suitable for use At Home or On-The-Go, toughness guaranteed for added peace of mind.

The 4 levels of Sold Secure Approved bicycle accreditations are outlined in the table to the right. This details typical attack duration times as well as tools and methods used.

SOLD SECURE





SOLD SECURE CYCLE GRADES EXPLAINED

Helping you choose the right lock for your cycle.



SOLD SECURE PEDAL CYCLE BRONZE

Ideal if you leave your pedal cycle for a short time in a low risk area like a cafe.

Typically lightweight and easy to carry.



SOLD SECURE PEDAL CYCLE SILVER

Ideal for lower value pedal cycles left in a medium risk area like your local town centre.

Often the minimum grade insurers ask for when insuring a lower value cycle.



SOLD SECURE PEDAL CYCLE GOLD

Best if you have a high value pedal cycle that you keep in a high-risk area.

Typically the minimum grade insurers ask for when insuring higher value pedal cycles.



SOLD SECURE PEDAL CYCLE DIAMOND

Our highest grade aimed at very high value pedal cycles kept in very highrisk areas.

This grade of approval is designed to resist determined cycle thieves.



SOLD SECURE POWERED CYCLE GOLD

A high level of protection for your powered cycle (e-bike etc.)

Robust locks with a high level of resistance.



SOLD SECURE POWERED CYCLE DIAMOND

Our highest level of security for powered cycles.

Great if you're looking for an extra level of security.

Tested with angle arinders.

How to lock your bike correctly

- Consider using tow different Sold Secure approved locks.
- ✓ Lock the frame together with a wheel to the stand.
- ✓ Do not just lock the wheel to the frame or stand.



PROUDLY SUPPORTING OUR **BIKE LOCK AMBASSADORS**

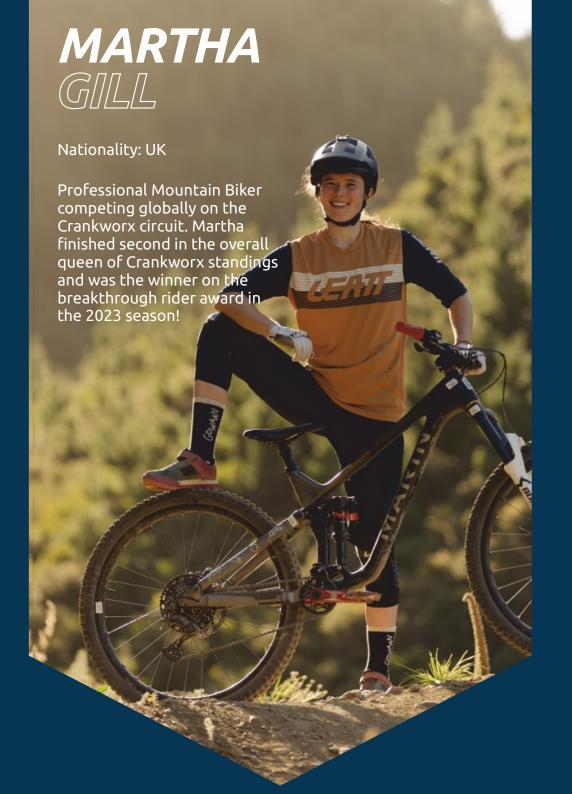
World record breakers, professional athletes, presenters and content creators, our team of Squire ambassadors are testament to our 'toughness guaranteed' spirit. They will be putting our products to the ultimate test on the international stage with the added peace of mind that their bikes are safely secured both At Home and On-The-Go!

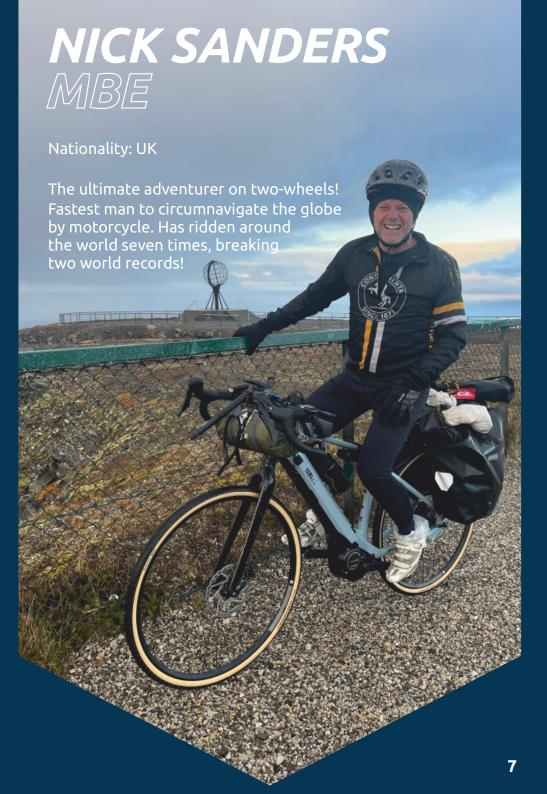
SCOTTY LAUGHLAND

Nationality: UK

Professional Mountain Bike Athlete, Presenter and Content Creator from Scotland. Former DH World Cup and EWS racer now documenting his epic trail rides, bike builds and product test videos via a successful range of social media channels.







SQUIRE STRONGHOLD® D16 MAX MAXIMUM SECURITY ANTI-ANGLE GRINDER D-LOCK

An ultra-tough bicycle D-Lock which delivers extreme resistance against dedicated angle grinder attacks!

This formidable bike lock is reinforced with additional anti-angle grinder armouring material, proven to defeat multiple angle grinder discs! It features a heavy-duty 16mm boron hardened steel shackle encased in a tough TPE moulding, and a robust 25mm thick hardened steel high-security lock body to deliver cutting-edge defence against bike theft.

The **Stronghold® D16 MAX** is secured using a precision engineered high-security 6-pin key cylinder, including anti-drill, anti-pick and anti-bump technology with over 500,000 possible key differs. This restricted section key system comes complete with a personal key card to prevent unauthorised copying to provide an additional layer of security.

Independently tested, the **Stronghold® D16 MAX** easily surpasses the ultimate Sold Secure Powered Cycle Diamond rating, the highest level of security for powered cycles! This rigorous attack test includes multiple heavy-duty tools and techniques including pry bars, bolt croppers and high-powered portable angle grinders.

The **Stronghold**® **D16 MAX**. Maximum anti-angle grinder security for all high-end bicycles, e-bikes and e-cargo bikes.

D76 MAX







STRONGHOLD® D16 MAX

MAXIMUM SECURITY ANTI-ANGLE GRINDER D-LOCK

- Featuring highly effective angle grinder resistant armouring material
- Sold Secure Powered Cycle Diamond Approved
- 6-Pin high-security cylinder, 500,000+ key differs
- Restricted section key system
- 2x Keys and personal key card included
- Internal locking dimensions: W-94mm H-218mm
- External lock dimensions: W-150mm H-300mm
- Weight: 2.84kg
- Made in Britain









THE SQUIRE STRONGHOLD® RANGE TAKES BICYCLE SECURITY TO THE HIGHEST SOLD SECURE **STANDARDS**

Stronghold[®] is universally recognised as our most trusted maximum security brand. It symbolises our 240-year heritage and stands for the very best in British made locks. Tested and approved to the highest Sold Secure Diamond and Gold standards.

- High security **Stronghold**® D16/230 D-Lock, Integrated Chain Lock and compact Folding Lock
- Sold Secure Pedal Cycle Diamond / Gold Approved and Secured by Design
- Ultra-secure restricted section key system with personal key card which prevents unauthorised duplication of keys
- Precision CNC machined solid steel
- Over 500,000 key differs
- Recommended for e-bikes and all high-end bicycles
- Made in Britain





STRONGHOLD® *D16/230*

HIGH SECURITY D-LOCK

- 16mm Hardened boron steel shackle
- Hardened steel lock body
- 6 Pin cylinder, over 500,000 differs
- Restricted key system, personal key card to prevent unauthorised copying
- Sold Secure Pedal Cycle Diamond Approved
- Weight: 2.26kg



STRONGHOLD® *IC/850*

INTEGRATED CHAIN LOCK

- 10mm Square hardened alloy steel chain
- 850mm in length
- Integrated lock body with hardened steel body
- 6 Pin cylinder, over 500,000 differs
- Restricted key system, personal key card to prevent unauthorised copying
- Sold Secure Pedal Cycle Diamond
- Approved Weight: 2.04kg



FL/850

FOLDING LOCK

- Compact, easy to carry
- 5mm Hardened boron steel links
- Comes with compact holster, carrying bracket included
- Lock is secured in holster with strap
- 6 Pin cylinder, over 500,000 differs
- Restricted key system, personal key card to prevent unauthorised copying
- Sold Secure Pedal Cycle Gold Approved
- Weight: 3.26kg



















CHAINLOK[™] 10, OUR DIAMOND LEVEL WEARABLE BIKE LOCK

Constructed from heavy-duty 10mm hardened square alloy steel chain, wrapped in a stylish neoprene cover that is both comfortable to wear and kind to your bike frame.

Featuring a unique patented linear pin locking mechanism for easy operation, the dimple key slot system operates without the need for turning, opening with the push of a button to release the lock for quick and easy use.

The stylish neoprene cover is comfortable to wear and kind to your bike frame with the adjustable extender strap allowing for user flexibility, **designed to be worn around the waist when riding.**

Highly resistant to attack and **Sold Secure Pedal Cycle Diamond Approved**, ideal for locking all premium bicycles including e-bikes and e-cargo bikes.

Also available in a lightweight 8mm hardened square alloy steel chain version. The **Chainlok™ 8** is Sold Secure Pedal Cycle Silver Approved.

Connect multiple **Chainlok™** bike locks together to extend the reach of the lock when securing additional bikes.









HIGH SECURITY WEARABLE LOCK

- Sold Secure Pedal Cycle Diamond and Powered Cycle Gold
- Squire Rating 10
- Hardened alloy steel chain
- Neoprene sleeve, comfortable to wear and won't scratch bicycle paint work
- Unique patented linear pin tumbler locking mechanism
- Chain link diameter 10mm
- Chain length 850mm
- Extender strap included
- x2 Keys
- Weight: 2.29kg

10 SECURITY RATING







HIGH SECURITY WEARABLE LOCK

- Sold Secure Pedal Cycle Silver Approved
- Squire Rating 9
- Hardened alloy steel chain
- Neoprene sleeve, comfortable to wear and won't scratch bicycle paint work

Extender

Strap

- Unique patented linear pin tumbler locking mechanism
- Chain link diameter 8mm
- Chain length 850mm
- Extender strap included
- x2 Keys
- Weight: 1.79kg







STRAPLOK™ 35/850 AN ULTRA-CONVENIENT & LIGHTWEIGHT SOLUTION FOR KEEPING YOUR BIKE SECURE WHEN YOU'RE ON-THE-GO.

Featuring a unique patented linear pin locking mechanism for easy operation, the dimple key system operates without the need for turning, opening with the push of a button to release the lock for quick and easy use. Constructed from a multi-cable high tensile steel core, resistant to attack and **Sold Secure Silver Approved.**

The stylish neoprene cover is comfortable to wear and kind to your bike frame with the adjustable extender strap allowing for user flexibility, designed to be worn around the waist when riding.

Connect multiple Straplok™ 35/850 bike locks together to extend the reach of the lock when securing additional bikes. **Available in 5 vibrant colourways** and also available as a Keyed Alike Twin Pack.

STRAPLOK*** 35/850







STRAPLOK™ 35

HIGH SECURITY WEARABLE LOCK

- Sold Secure Pedal Cycle Silver Approved
- Squire Rating 9/10
- 35mm High tensile steel core resistant to cutting and sawing
- Silicone outer layer with neoprene cover, comfortable to wear and won't scratch your bicycle frame
- Unique linear pin tumbler locking mechanism, patent applied for
- Length 850mm
- Extender strap included
- x2 Keys
- Weight: 1.26kg







STRAPLOK™ 35 T

TWIN PACK

- Straplok 35 Twin Pack
- Two extender straps included
- x4 Keys (Keyed Alike)
- Weight: 2.52kg







inigma[™] SMART TECHNOLOGY BLUETOOTH BIKE LOCKS

Our super-secure range of smartphone operated bike locks. Featuring one of the world's most secure smart operating systems. The first ever bike locks to achieve the BSI Kitemark for IoT (Residential).

- Key-free smart security
- Smartphone operated via the inigma[™] app
- Pair with iOS and Android devices
- Sold Secure Approved
- Maximum security military grade AES-256 bit encryption
- Two BSI Kitemark accreditations IoT (Residential) Secure Digital Applications
- Set individual operating schedules with comprehensive audit trails
- Control multiple locks from one smartphone
- Share access to your locks with other users
- Optional automatic unlocking function
- Tested and approved for all weather conditions

















inigma[™] Diamond BL1

HIGH SECURITY D-LOCK

- 12.7mm Hardened boron steel shackle
- Lightweight aluminium lock body with internal armouring
- Impact modified ABS plastic exterior
- Indicator light/wake button
- Integrated release button
- Highest BSI Kitemark Certifications
- Patented
- Sold Secure Pedal Cycle Diamond Approved
- Carrying bracket included
- Weight: 1.44kg









inigma[™] IC1

INTEGRATED CHAIN LOCK

- 8mm Square hardened alloy steel chain
- 800mm Total length
- High quality, durable, protective chain sleeve
- Lightweight aluminium lock body with hardened steel casing
- Impact modified ABS plastic exterior
- Indicator light/wake button
- Integrated release button
- BSI Kitemarks
- Patented
- Sold Secure Pedal Cycle Bronze Approved
- Weight: 1.96kg









inigma[™] FL1

FOLDING LOCK

- 5mm Hardened steel links with ABS plastic covering
- 800mm Total length
- Lightweight aluminium lock body with hardened steel casing
- Impact modified ABS plastic exterior
- Compact holster with carrying bracket included
- Indicator light/wake button
- Integrated release button
- BSI Kitemarks
- Patented
- Sold Secure Pedal Cycle Bronze Approved
- Weight: 1.52kg













The **Straplok™ Combi 10** is a lightweight 3-wheel combination bike lock ideal for cyclists looking for key-free convenient bike security.

Ideal compact short-term security for your bike, helmet or accessories, recommended for use in low-risk areas. **Available in 5 vibrant colourways**

The perfect pocket-sized companion on a cafe bike ride, at an mtb trail centre, on a gravel ride, bikepacking adventure or weekend road cycling club meet.

CAFE BIKE LOCKS

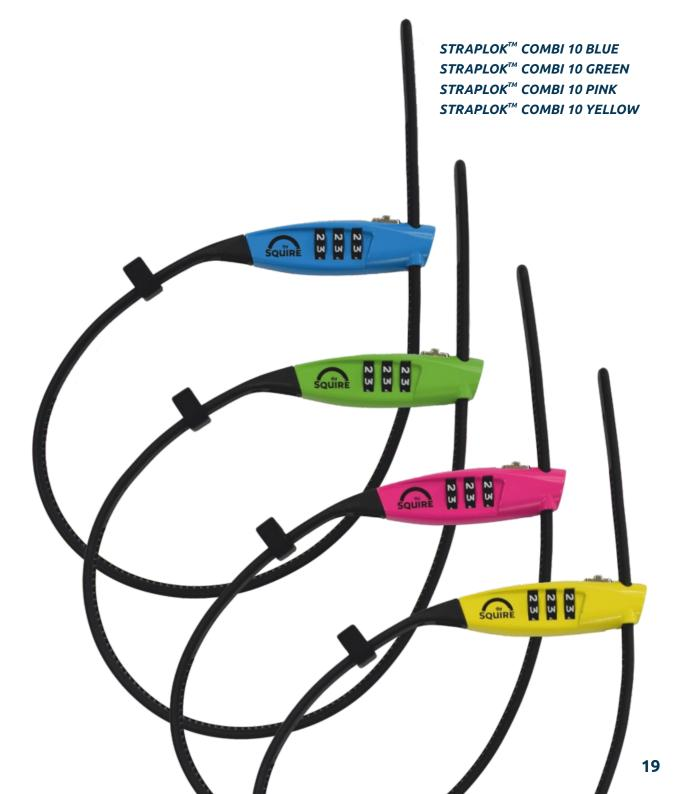




STRAPLOK™ COMBI 10

MULTI-USE COMBINATION STRAPLOK

- Squire Rating 3/10
- 3-wheel recodable combination
- 10mm Stainless steel core
- Length 450mm
- Ideal for short term security in low-risk areas
- Weight: 0.10kg





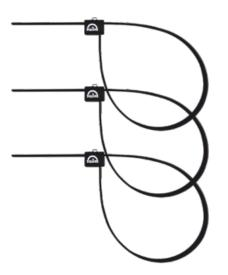


STRAPLOK™ 10/400

MULTI-USE STRAPLOK

- Squire Rating 3/10
- 10mm Stainless steel core
- Length 450mm
- Ideal for short term security in lowrisk areas
- Unique linear pin tumbler locking mechanism, patent applied for
- x2 Keys
- Weight 0.04kg





STRAPLOK™ 10/400TR

TRIPLE PACK

- x6 Keys (Keyed Alike)
- Weight: 0.12kg



RETRAC MAX

MULTI-USE RETRACTABLE CABLE LOCK

- Squire Rating 3/10
- 900mm PVC coated steel cable
- 4 Wheels, 10,000 possible combinations
- Quick release push button rewind
- Ideal for short term security in lowrisk areas
- Weight: 0.09kg









JUGGERNAUT & JUGGERNAUT XL

65MM CLOSED SHACKLE PADLOCK 14MM HARDENED ALLOY STEEL CHAIN

- 14mm Diameter hardened alloy steel chain
- Available in two lengths 1200mm and 2000mm (Juggernaut XL)
- 65mm Solid hardened steel body padlock with 12.7mm hardened boron steel shackle
- 6 Pin tumbler anti-pick lock mechanism over 250,000 key differs
- Anti-corrosion finish
- Sold Secure Pedal Cycle Diamond Approved
- Weight: 6.4kg and 9.33kg (XL)















IMMENSE & IMMENSE XL

50MM CLOSED SHACKLE PADLOCK 10MM HARDENED ALLOY STEEL CHAIN

- 10mm Diameter hardened alloy steel chain
- Available in two lengths 1200mm and 2000mm (Immense XL)
- 50mm Solid hardened steel body padlock with 10mm hardened boron steel shackle
- 6 Pin tumbler anti-pick lock mechanism over 250,000 key differs
- Anti-corrosion finish
- Sold Secure Pedal Cycle Diamond Approved
- Weight: 4.34kg and 6.22kg (XL)







WARRIOR

55MM CLOSED SHACKLE PADLOCK 10MM HARDENED ALLOY STEEL CHAIN

- 10mm Diameter hardened alloy steel chain
- 1200mm Length chain
- 34mm Armoured steel lock body padlock with 10mm hardened boron steel closed shackle
- 5 Pin cylinder lock mechanism
- Sold Secure Bicycle Gold Approved
- Weight: 4.05kg

9 SECURITY RATING



WARRIOR COMBI

55MM CLOSED SHACKLE PADLOCK 10MM HARDENED ALLOY STEEL CHAIN

- 10mm Diameter hardened alloy steel chain
- 1200mm Length chain
- 32mm Armoured steel lock body padlock with 10mm hardened boron steel closed shackle
- 4 Wheel combination 10,000 combinations
- Sold Secure Pedal Cycle Gold
- Approved Weight: 4.07kg





VIKING

70MM DISCUS PADLOCK 8MM HARDENED ALLOY STEEL CHAIN

- 8mm Diameter hardened alloy steel chain
- 1200mm Length chain
- Stainless steel padlock with antidrill plate
- 9.5mm Hardened steel shackle
- 5 Pin tumbler lock mechanism
- Sold Secure Pedal Cycle Silver Approved
- Weight: 2.43kg







Our ultra tough hardened steel range of high security Ground & Wall Anchors offer added peace of mind when securing your bike at home. Designed to be fixed to brick or concrete and supplied with security fixing bolts including tamper proof steel ball inserts. Pair your Ground or Wall Anchor with a Squire Padlock & Chain Set for the ultimate in Sold Secure Approved home security



GROUND & WALL
ANCHORS





GROUND/WALL ANCHOR

- For use indoors and outdoors
- Single bridge anchor
- Hardened steel 5mm construction.
- Can be used in brick or concrete
- Can be used as a ground or wall anchor
- Supplied with four security fixing bolts, steel ball inserts
- Blue powder coated finish
- Fits chains up to 19mm
- Sold Secure Pedal Cycle Diamond Approved
- Weight: 1.86kg







SUMMIT

GROUND/WALL ANCHOR

- For use indoors and outdoors
- Can be used in brick and concrete
- Can be used as a ground or wall anchor
- Hardened steel 5mm construction
- Blue powder coated finish
- Supplied with two security fixing bolts, steel ball inserts
- Fits chains up to 10mm
- Sold Secure Pedal Cycle Gold Approved
- Weight: 0.84kg







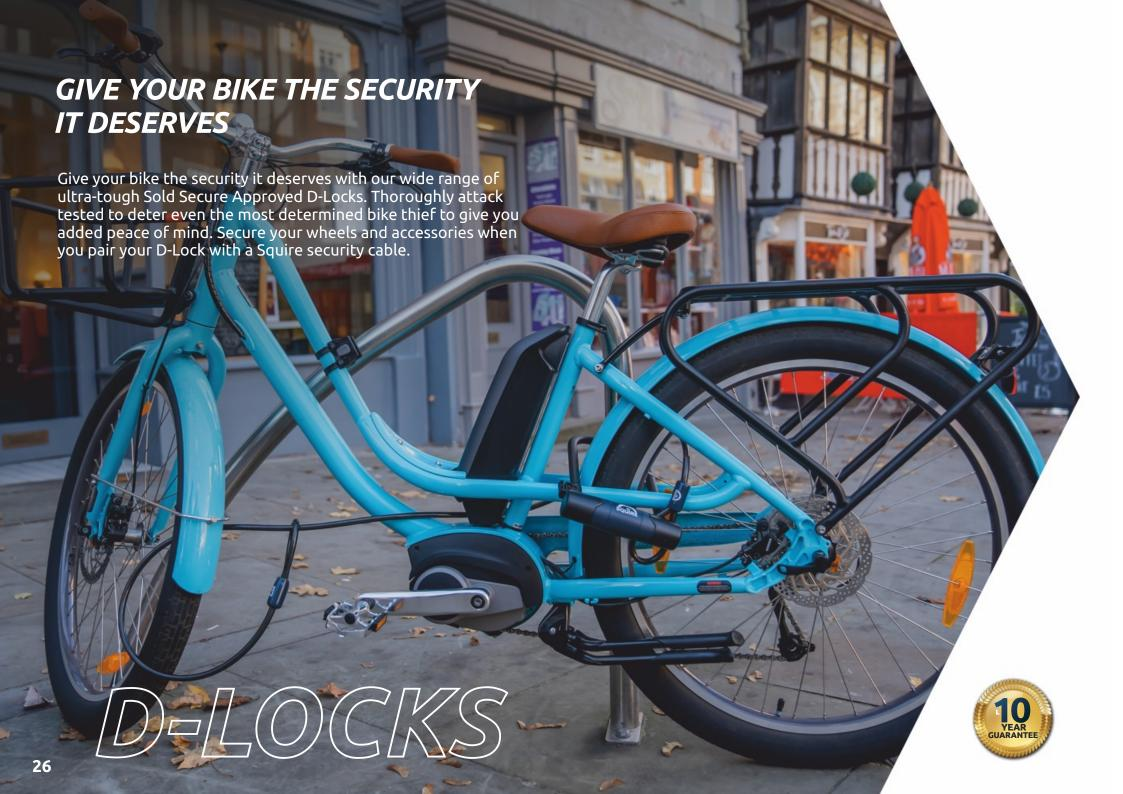
PEAK

GROUND/WALL ANCHOR

- For use indoors and outdoors
- Can be used in brick and concrete
- Can be used as a ground or wall anchor
- Hardened steel 5mm construction
- Blue powder coated finish
- Supplied with two security fixing bolts, steel ball inserts
- Fits chains up to 8mm
- Sold Secure Pedal Cycle Silver Approved
- Weight: 0.4kg









MATTERHORN™ 230/10C

D-LOCK AND SECURITY CABLE PACK

- Sold Secure Pedal Cycle Diamond Approved (D-Lock Only)
- Squire Rating 10/10
- 14mm Diameter hardened steel shackle
- Double locking and deadlocking
- 230mm Shackle clearance
- 1800mm x 10mm Security cable included
- Bike frame carrying bracket included
- x2 Keys
- Weight: 1.36kg (D-Lock only)



MATTERHORN™ COMPACT /10C

D-LOCK AND SECURITY CABLE PACK

- Sold Secure Pedal Cycle Diamond Approved
- Squire Rating 10/10
- 14mm Diameter hardened steel shackle
- Double locking and deadlocking
- 140mm Shackle clearance
- 1800mm x 10mm Security cable included
- Bike frame carrying bracket included
- x2 Keys
- Weight: 1.10kg (D-Lock only)



NEVIS™ 230/10C

D-LOCK AND SECURITY CABLE PACK

- Sold Secure Pedal Cycle Silver Approved (D-Lock Only)
- Squire Rating 9/10
- 13mm Diameter hardened steel shackle
- Double locking and deadlocking
- 230mm Shackle clearance
- 1800mm x 10mm Security cable included
- Bike frame carrying bracket included
- x2 Keys
- Weight: 1.14kg (D-Lock only)



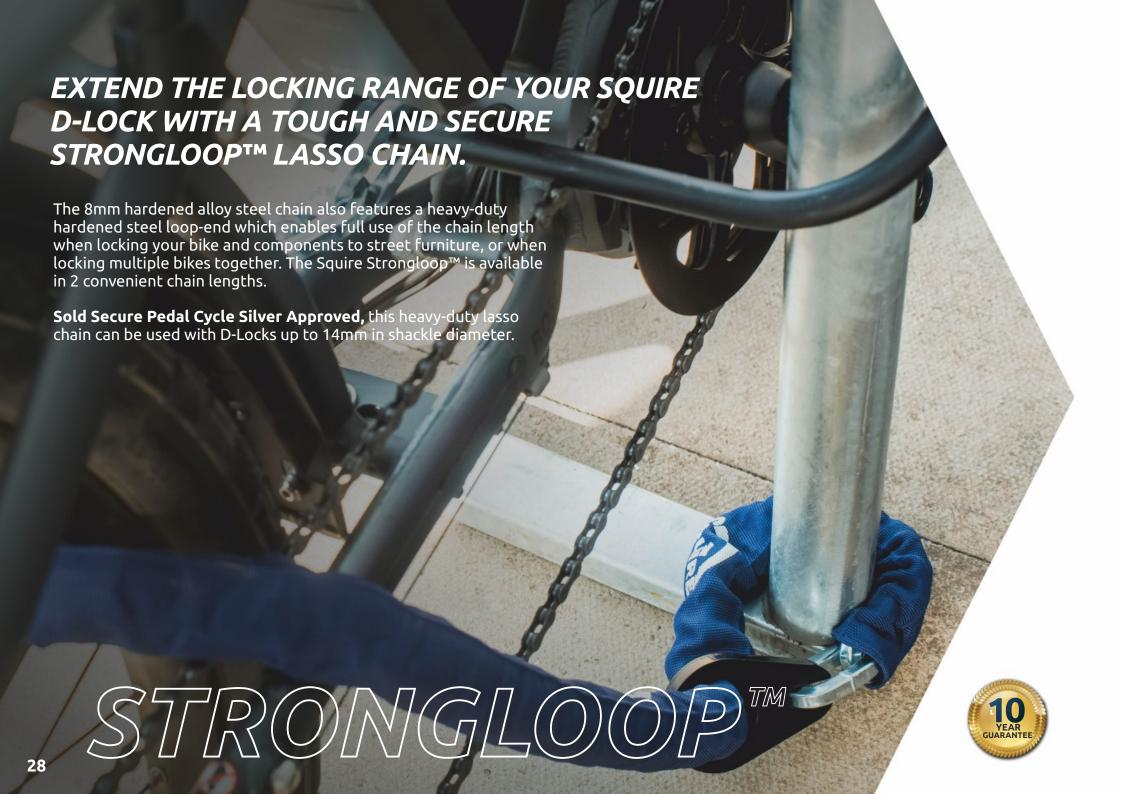














STRONGLOOP™J4

8MM HARDENED ALLOY STEEL CHAIN WITH LOOP-END - LENGTH 1200MM

- 8mm Hardened steel chain
- 1200mm length
- Sold Secure Pedal Cycle Silver Approved
- Loop end
- Weight: 2.42kg



STRONGLOOP™J3

8MM HARDENED ALLOY STEEL CHAIN WITH LOOP-END - LENGTH 915MM

- 8mm Hardened steel chain
- 915mm length
- Sold Secure Pedal Cycle Silver Approved
- Loop end
- Weight: 1.88kg























folded





FOLDA FL/850

850MM FOLDING LOCK

- Compact, easy to carry, easy to use
- Hardened steel links
- Disc tumbler lock mechanism
- Carrying bracket included
- Lightweight, ways just 780g



FOLDA MINI FL/690

690MM FOLDING LOCK

- Extra compact, easy to carry, easy to use
- Hardened steel links
- Disc tumbler lock mechanism
- Carrying bracket included
- Lightweight, ways just 500g







Innovative in design and available in both key and combination models.

The Kilda 6/900 integrated chain lock is constructed from a tough but lightweight 6mm diameter hardened steel chain and is protected with a durable scratch resistant chain sleeve cover.

Our wide range of key and combination Kilda cable bike locks are available in a variety of lengths and thicknesses. Constructed from high-tensile steel, these tough bike cable locks are ideal for securing your bike for short periods in low-risk areas, or for layering your bike security when locking wheels or accessories.

The Kilda 15/1800 is a long bike cable lock at 1.8 metres in length, with a tough 15mm diameter steel cable core wrapped in a protective weatherproof sleeve. A great option for locking multiple bikes together or for use as an additional security measure when transporting your bikes on a car bike rack.

KILDA CHAIM LOCKS





KILDA CN 6/900

KEY OPERATED INTEGRATED LOCK AND CHAIN

- 6mm Diameter chain links
- Length 900mm
- Hardened steel chain
- Comes with 3 keys
- Protective dust cover on keyway
- Weight: 0.60kg



KILDA COMBI CN 6/900

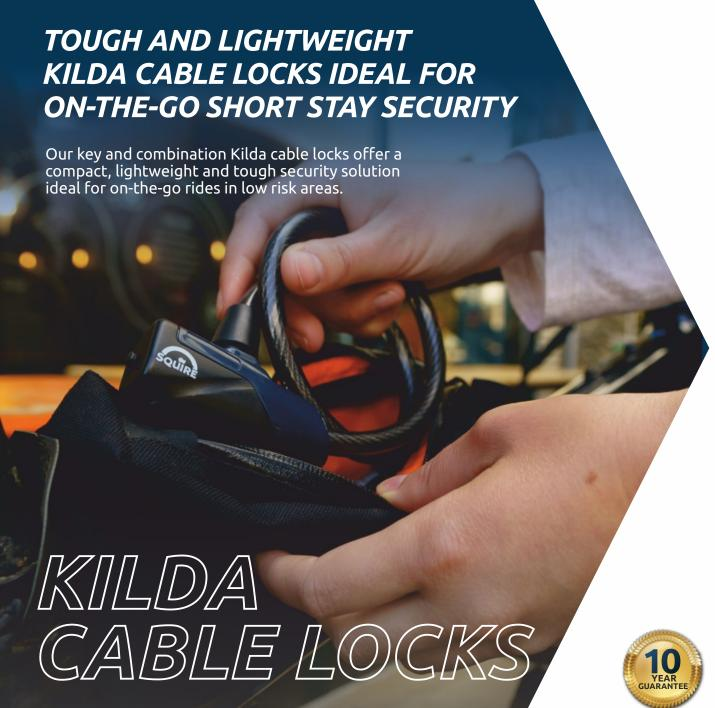
INTEGRATED COMBINATION LOCK AND CHAIN

- 6mm Diameter chain links
- Length 900mm
- Hardened steel chain
- 4 Wheels, 10,000 possible combinations
- Fully recodable
- Weight: 0.60kg











KILDA 15/1800

KEY OPERATED CABLE LOCK 15MM DIAMETER

- 15mm Diameter cable
- Length 1800mm
- Disc tumbler lock mechanism
- Protective dust cover on keyway
- Comes with 3 keys
- Carrying bracket included
- Weight: 0.72kg



KILDA 12/1800

KEY OPERATED CABLE LOCK 12MM DIAMETER

- 12mm Diameter cable
- Length 1800mm
- Disc tumbler lock mechanism
- Protective dust cover on keyway
- Comes with 3 keys
- Carrying bracket included
- Weight: 0.57kg





KILDA 10/1800

KEY OPERATED CABLE LOCK 10MM DIAMETER

- 10mm Diameter cable
- Length 1800mm
- Disc tumbler lock mechanism
- Protective dust cover on keyway
- Comes with 3 keys
- Carrying bracket included
- Weight: 0.46kg

3 SECURITY RATING



KILDA 10/600

KEY OPERATED CABLE LOCK 10MM DIAMETER

- 10mm Diameter cable
- Length 600mm
- Disc tumbler lock mechanism
- Protective dust cover on keyway
- Comes with 3 keys
- Carrying bracket included
- Weight: 0.22kg









KILDA COMBI 12/1800

COMBINATION CABLE LOCK 12MM DIAMETER

- 12mm Diameter cable
- Length 1800mm
- 4 Wheels, 10,000 possible combinations
- Fully recodable
- Carrying bracket included
- Weight: 0.60kg

4 SECURITY RATING

KILDA COMBI 10/1800

COMBINATION CABLE LOCK 10MM DIAMETER

- 10mm Diameter cable
- Length 1800mm
- 4 Wheels, 10,000 possible combinations
- Fully recodable
- Carrying bracket included
- Weight: 0.49kg

3 SECURITY RATING

KILDA COMBI 10/600

COMBINATION CABLE LOCK 10MM DIAMETER

- 10mm Diameter cable
- Length 600mm
- 4 Wheels, 10,000 possible combinations
- Fully recodable
- Carrying bracket included
- Weight: 0.25kg

SECURE YOUR BIKES, WHEELS AND ACCESSORIES WITH A SECURITY CABLE KIT

Extra-long security cable kits providing additional security when locking wheels, accessories or multiple bikes together. These multi-strand high tensile 12mm diameter steel cables are available in three different lengths. Featuring heavy duty, weather resistant protective covers and two looped ends to maximise usability.

Each security cable kit includes our best selling ultra-reliable CP50 4-wheel combination padlock, with an 8mm hardened steel shackle and handy push button opening.

Ideal for use At Home or On-The-Go, in your workshop or when transporting your fleet of bikes to the trail.

SECURITY

CABLE KITS





COMBI 12C SECURITY CABLE KIT

- 12mm Diameter multi-strand, high tensile steel cable
- Length 1800mm
- Heavy duty weather resistant cover
- CP50 4-wheel combination padlock
- 8mm Hardened steel shackle
- Die cast alloy body cover
- Push button opening



COMBI 12C/5MSECURITY CABLE KIT

- 12mm Diameter multi-strand, high tensile steel cable
- Length 5000mm
- Heavy duty weather resistant cover
- CP50 4-wheel combination padlock
- 8mm Hardened steel shackle
- Die cast alloy body cover
- Push button opening



COMBI 12C/10M SECURITY CABLE KIT

- 12mm Diameter multi-strand, high tensile steel cable
- Length 10000mm
- Heavy duty weather resistant cover
- CP50 4-wheel combination padlock
- 8mm Hardened steel shackle
- Die cast alloy body cover
- Push button opening

4 SECURITY RATING 4 SECURITY RATING

SQUIRE GARAGE DEFENDERS OFFERING FRONT LINE SECURITY FOR UP AND OVER GARAGE DOORS

Stop opportunist thieves in their tracks with our Sold Secure Domestic Bronze Approved and Secured By Design accredited Garage Defender range. They not only add a great visual deterrent but also offer high level security with their hardened steel construction. Designed to be fixed to concrete and supplied with security fixing bolts.



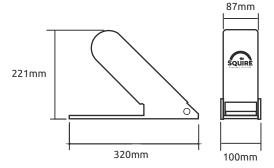
GARAGE DEFENDERS





GARAGE DEFENDER 5

- Extra security for up and over garage doors
- High security hardened steel construction
- 5 Pin tumbler lock mechanism
- Surface mounted, all in one, integrated product
- Tilt action arm locks into place to prevent garage door from being opened
- Supplied with all fixings
- Once opened, drive straight over, no removal needed
- Sold Secure Domestic Bronze Approved





GARAGE DEFENDER 4

- Unit locks onto a solid steel base with padlock
- Simple ground fitting in front of garage door with expandable security raw bolts included
- Blue powder coated finish
- Heavy construction
- Full fitting instructions included
- Sold Secure Domestic Bronze Approved

10 SECURITY RATING





EXTERNAL SECURITY SORTED WITH SQUIRE'S RANGE OF KEY AND COMBINATION PADLOCKS

Upgrade your gate, shed and garage security with our wide range of trusted key and combination padlocks. Tested to the highest security standards at Squire's in-house test facility. Manufactured to the finest tolerances to ensure performance that you can rely on.













- Hardened steel shackles CP40 range 6mm, CP50 range 8mm
- Standard shackle and long shackle variants available
- Double locking
- 4 Wheels 10,000 combinations
- Fully recodable
- Die cast alloy body cover
- Push button opening
- New patented design



LN4



SOLID BRASS PREMIUM GRADE PADLOCKS

- Hardened steel shackles LN3 5.5mm. LN46mm
- Double locking
- Solid brass lock body
- Pin tumbler lock mechanism
- Superior duty security excellent economic choice



ATL42S

ALL TERRAIN ATL42S

ALL WEATHER PADLOCKS

- Stainless steel 6mm shackles
- Solid brass lock body
- All weather, protective body cover for extra resistance to the environment
- Pin tumbler cylinder

SECURITY RATING CP50

SECURITY RATING CP40

SECURITY RATING LN4

SECURITY RATING LN3

UPGRADE YOUR EXTERNAL SECURITY WITH SQUIRE'S RANGE OF TOUGHNESS GUARANTEED LOCKING BOLTS, HASPS AND STAPLES

The COMBI-BOLT[™] 4 is a unique combination locking bolt that acts as a convenient alternative to a standard hasp and staple. It is available in blue and brushed chrome finishes and has four wheels offering 10,000 possible combinations. Ideal for use on sheds, gates and garages.



GENERAL SECURITY



COMBI-BOLT™4

UNIQUE RECODABLE LOCKING BOLT

- Die cast lock body
- Steel bolt
- 4 Wheels for 10,000 combinations
- No Keys to Lose
- One handed operation
- Security screws included in pack
- High pick resistance
- Patented
- Replaces a padlock and hasp & staple



KEYBOLTTM

WEATHERPROOF LOCKING BOLT

- Steel lock body and bolt encased in a weatherproof cover
- Steel components
- 4 Lever lock mechanism
- Lever lock mechanism gives excellent reliability outdoors
- Can be used indoors or outdoors



NO.6H

HASP AND STAPLE

- Hardened steel hasp and staple
- Hardened steel construction with anti-corrosion finish
- Coach bolt fixings for added security
- Concealed fixings
- Can be used on single or double doors







